
## (scientaomicron

### **EW4000 - ELECTRON SPECTROMETER**

**Expanding the Parallel Angular Detection Range** 



#### EW4000 applications:

- 3D XPS (ARXPS)
- High resolution UPS
- X-ray Photoelectron Diffraction
- High Energy ARPES
- High Transmission HAXPES
- Angle resolved HAXPES

#### EW4000 advantages:

- 60° wide angular mode
- 44° higher dispersive angular mode
- 40 mm working distance
- Intensity optimized transmission mode
- Angle resolved kinetic energy range up to 10 000 eV

(f)

 $\left( O\right)$ 

- < 1.8 meV energy resolution</p>
- Real time image correction

in

# (scientaomicron

The EW4000 opens new directions of science. Where previous Scienta Omicron spectrometers have been a revolution to ARPES, the EW4000 goes one step further. Expanding the parallel angular detection range to 60° gives great possibilities for high transmission measurements as well as novel Standing Wave and XPD experiments.

#### New technology

The Scienta Omicron EW4000 is breaking new ground for advanced photoelectron spectroscopy experiments. The new extreme wide angle lens technology brings a leap not only in angular range but also in acquisition speed and kinetic energy range. In the Scienta Omicron EW4000 this new lens development is combined with the proven performance of our 200 mm radius hemisphere.

#### **Detection system and lens modes**

Efficient low cross section measurements demand a modern detection system with low noise and high signal to noise ratio. The Scienta Omicron 2D MCP/CCD detector system combines low noise and high signal to noise with large dynamic range allowing also weak features next to strong signals to be clearly resolved. In combination with the EW4000 extreme wide angle lens the 2D detection system allows ARXPS and even HAXPES with 60° parallel detection. A higher angular resolution mode with 44° parallel detection as well as a transmission mode for maximum intensity is also available.

#### The EW4000 energy resolution

The EW4000 shares hemisphere design with the proven 200 mm R4000 analyser series. The result shown in Fig. 1 demonstrates the high energy resolution of the EW4000. Note the sharp line and high signal to noise ratio in the spectrum. Better than 1.8 meV energy resolution is guaranteed with the UPS upgrade option of the EW4000.

#### Image correction software

The extreme wide angle acceptance of the EW4000 puts new demands on the data acquisition software. A new real time image correction functionality has been implemented in the SES software to support high resolution wide range swept mode measurements in angular mode.

[O]

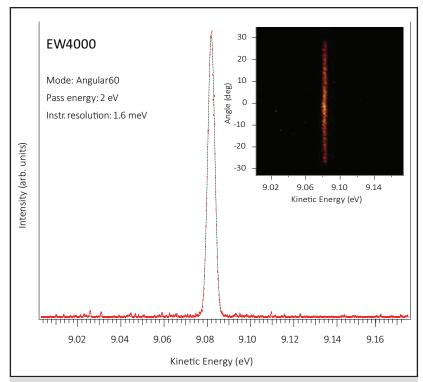


Fig 1. Using the Angular60 mode and 2 eV pass energy the EW4000 shows 1.6 meV energy resolution.

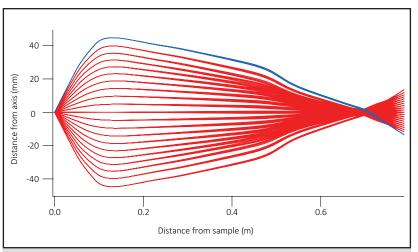


Fig 2. The EW4000 is optimised for wide angle resolved measurements in a wide kinetic energy region. The figure shows simulated electron trajectories in the EW4000 lens for the Angular60 mode at 10 eV pass energy and a 0.2 mm sample spot size. The blue lines illustrate that all electrons leaving the 0.2 mm sample at a 30 degree angle will be collected to the same spot on the detector.

The image correction routines are very fast and do not influence the acquisition speed. The data storage overhead is as fast and unnoticeable as before.

www.scientaomicron.com

info@scientaomicron.com

lin



#### Wide range application

Using the EW4000 brings new possibilities to the scientific community. A transmission increase of approximately a factor of 4 is an important step towards more efficient studies in for example the HAXPES where low cross sections are common. The wide angle detection will provide better means for 3D XPS and X-ray photoelectron diffraction (XPD) and will also function in the HAXPES region for standing wave spectroscopy.

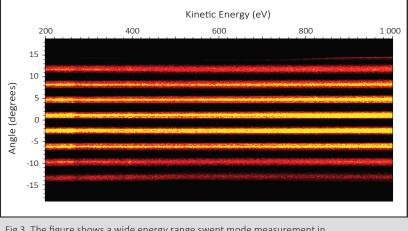


Fig 3. The figure shows a wide energy range swept mode measurement in the Angular30 mode of the EW4000 spectrometer.

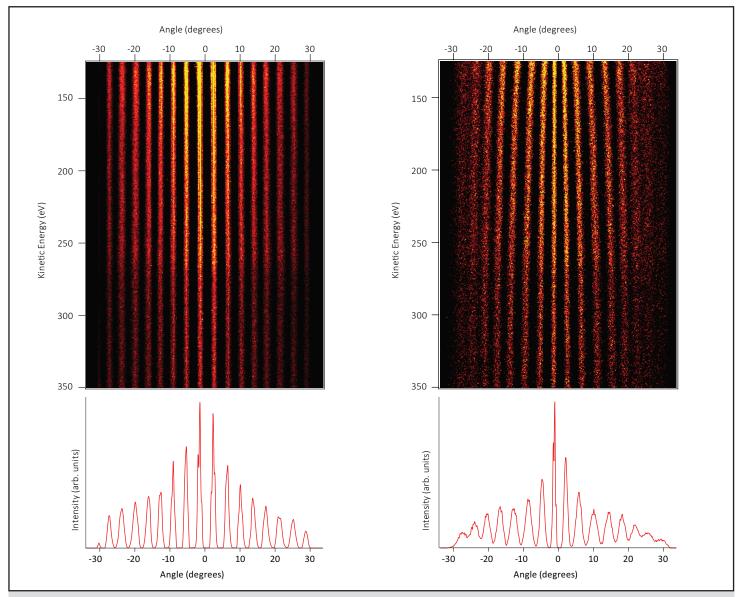


Fig 4. The Scienta Omicron acquisition software (SES) has been extended to include real time image correction functionality.

As illustrated in the figures, this new software feature allows high resolution swept mode measurements using the Angular60 mode of the EW4000.

in

**O** 

Ð

## (scientaomicron

### **Technical Data**

Specific

Proper	ty
Energy	re

Max., th resolving

Vacuum

Magneti

Pressure Baking te Analyzer

Mountin Slits Detector

Detector

Energy c

Angular

Scanned Quick m Intensity

ISS

Analyser

У	Specific
esolving power	> 1 750
eoretical energy g power	4 000 (0
tank	Stainles
c shielding	Double
2	< 2×10 <sup>-1</sup>
emperature	150 °C
radius	200 mm
ig flange	NW 200
	9
r type	MCP/CC
r interface	Ø 40 mr
hannels	1 064 si
channels	> 750 sir
mode	Yes
ode	Yes
deflectors	Yes, x, y
	Option
pump port	Yes

#### **High Voltage Electronics** Property

Temperature stability			
Noise (AV at analyser)			
Drift			
Electric isolation			
Min. step size HV100			
Min. step size DAC			
DAC Bits			
Modular			
Communication			

z <b>ification</b> 750 (0.2 mm slit)	Models	EW4000 6 keV	EW4000 10 keV	EW4000 UPS Upgrade*
0 (0.1 mm slit)	Energy resolution:	40 meV at 6 keV	40 meV at 6 keV 100 meV at 10 keV	1.8 meV at 10 eV
nless steel	Lens acceptance angle	60°	60°	-
ble μ-metal shield	Angular resolved range	± 30°	± 30°	-
10 <sup>-10</sup> mbar	Angular modes	± 30°, ± 22°	± 30°, ± 22°	-
°C mm 200 CF, rotatable	Kinetic energy range Transmission mode Angular mode	5 - 6 000 eV 100 - 6 000 eV	5 - 10 000 eV 100 - 10 000 eV	5 - 100 eV -
	Pass Energy	10 - 500 eV	10 - 500 eV	1 - 5 eV
/CCD camera	Working distance	40 mm	40 mm	-
mm MCP	*Specifications in addition	to any of the models a	above	

USB

Ð

simultaneous

simultaneous

Specification
< 2 ppm/°C (R-version) (typical 0.5 ppm/°C)
< 1 ppm + < 500 µV (typical 0.5 ppm + < 200 µV)
< 20 ppm/year (typical 10 ppm/year)
6 kV
1.6 mV
200 μV
16
Yes

### How to contact us:

Europe and other regions: info@scientaomicron.com

China: sales-CN@scientaomicron.com

or please visit www.ScientaOmicron.com for more information.

in

Y